

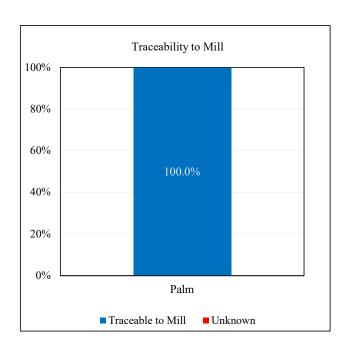
## Bangladesh Edible Oil Limited, Bangladesh Shun Shing Edible Oil Limited, Bangladesh

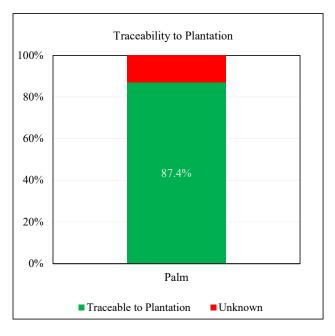
Traceability Summary - Supplies January 2022 - December 2022

Refinery Details								
Parent Name	Refinery Name	RSPO Status	Latitude	Longitude	Address			
Adani Wilmar Pte Ltd	Bangladesh Edible Oil Limited	No	23.709921°	190 40 / 143	North Rupshi, Rupshi Bazar Rupgonj, Narayangonj, Bangladesh			
Bangladesh Edible Oil Limited & Adani Wilmar Pte Ltd	Shun Shing Edible Oil Limited	No	22.490638°	89.591788°	I-1,Mongla Port Industrial Area, Mongla, Bagerhat, Bangladesh			

•		
Traceable to Mill	100.0%	
Unknown*	0.0%	
Traceability to Plantation	Palm	
Traceable to Plantation	87.4%	
Unknown	12.6%	

Traceability to Mill





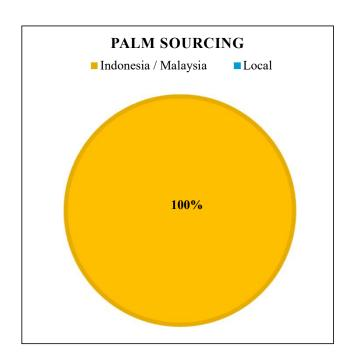
Palm

<sup>\*</sup>Unknown unlisted

Supplying Wilmar refineries at source

	BEOL	SSEOL
PGEO, Lumut		X
KPOI, Kuching		X
SAP, Palembang		X
WINA, Padang		X
WINA, Pelintung		X

The chart below represents total volumes of palm products sourced from various origins into Bangladesh in January 2022 - December 2022



Last Updated: 28 Apr 2023



#### NDPE Implementation Reporting Framework\*

Shun Shing Edible Oil Limited

Wilmar has made significant improvements, which include transparently reporting progress on the implementation of various supply chain initiatives and activities. However, we also recognize there is a need for a clearer and consistent way to measure and communicate NDPE progress. Hence, since 2019, Wilmar has actively participated in the NDPE Implementation Reporting Framework (IRF), which is led by Proforest.

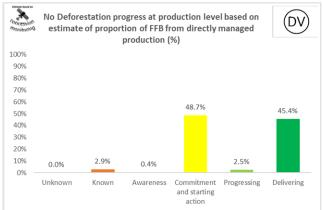
The IRF categorizes supplier mills into various pre-defined categories of progress, with a primary objective to evaluate the mills along the three respective pillars of Deforestation, Peat and Exploitation. The categorization process involves collection of data related to:

- i. Certification status
- ii. Monitoring and verification systems
- iii. Grievances
- iv. Sourcing information
- v. Progress on own estates and third-party supply

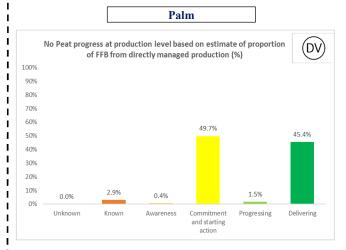
For more information on the NDPE Implementation Reporting Framework, please visit https://ndpeirf.files.wordpress.com/2020/05/ndpe-irf\_summary.pdf

# Deforestation progress at production level based on estimate of proportion of FFB from directly managed production

## Palm



### Progress at mill level (peat)



Last Updated: 28 Apr 2023

<sup>\*</sup>Externally verified by Control Union. Unique verification code: CU2022WLMR

<sup>\*</sup>Wilmar reports IRF profiles on an annual basis. These profiles represent data basis FY2022.