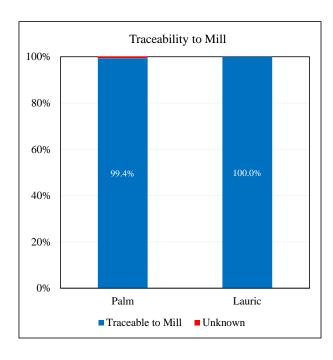


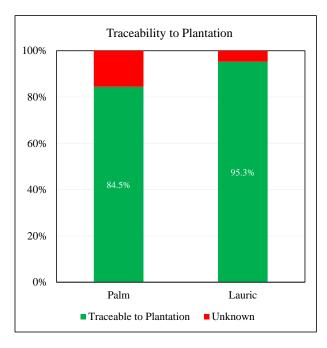
Bidco Uganda Limited, Uganda

Traceability Summary - Supplies January 2022 - December 2022

Refinery Details						
Parent Name	Refinery Name	RSPO Status	Latitude	Longitude	Address	
African Oil Palm Ltd	Bidco Uganda Limited	No	0.451417°	133 7/15//10	Plot 152/M Masese Industrial Area, Jinja Uganda	

Traceability to Mill	Palm	Lauric
Traceable to Mill	99.4%	100.0%
Unknown*	0.6%	0.0%
Traceability to Plantation	Palm	Lauric
Traceable to Plantation	84.5%	95.3%
Unknown	15.5%	4.7%





^{*}Unknown unlisted

Direct supplying mills at destination

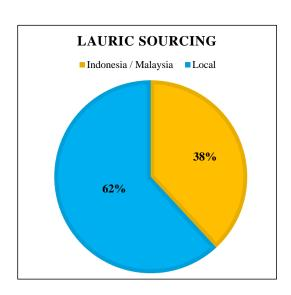
Parent company	Palm Oil Mill	UML ID	RSPO Status	Latitude	Longitude	Address	TtP%
Bidco Uganda Limited	Bwendero Palm Oil Mill	PO1000011165	No	-0.445367°	32.219550°	P.O. Box 37, Kalangala, District Bugala Islanda, Uganda	100.0
Bidco Uganda Limited	Beta Palm Oil Mill	PO1000011190	No	-0.307274°	32.151131°	P.O. Box 37, Kalangala, District Bugala Islanda, Uganda	100.0

Supplying Wilmar refineries at source

	Bidco Uganda
BEO, Bintulu	x

The charts below represent total volumes of palm products sourced from various origins into Uganda in January 2022 - December 2022





Last Updated: 28 Apr 2023



NDPE Implementation Reporting Framework*

Bidco Uganda Limited, Uganda

Wilmar has made significant improvements, which include transparently reporting progress on the implementation of various supply chain initiatives and activities. However, we also recognize there is a need for a clearer and consistent way to measure and communicate NDPE progress. Hence, since 2019, Wilmar has actively participated in the NDPE Implementation Reporting Framework (IRF), which is led by Proforest.

The IRF categorizes supplier mills into various pre-defined categories of progress, with a primary objective to evaluate the mills along the three respective pillars of Deforestation, Peat and Exploitation. The categorization process involves collection of data related to:

- i. Certification status
- ii. Monitoring and verification systems
- iii. Grievances
- iv. Sourcing information
- v. Progress on own estates and third-party supply

For more information on the NDPE Implementation Reporting Framework, please visit https://ndpeirf.files.wordpress.com/2020/05/ndpe-irf_summary.pdf

Deforestation progress at production level based on estimate of proportion of FFB from directly managed Progress at mill level (peat) production **Palm Palm** No Deforestation progress at production level based on No Peat progress at production level based on estimate of proportion (DV) (DV of FFB from directly managed production (%) estimate of proportion of FFB from directly managed production (%) 100% 90% 100% 90% 80% 80% 70% 70% 1 60% 50.5% 60% 50.5% 50% 42.2% 40% 40% 30% 30% 20% п 20% 9.4% 6.6% 10% ı 10% 0.1% 0.1% 0.0% 0% 0% Unknown Delivering Unknown Commitment Progressing Delivering and starting and starting action Lauric Lauric No Peat progress at production level based on estimate of proportion No Deforestation progress at production level based on ı (DV) (DV) of FFB from directly managed production (%) estimate of proportion of FFB from directly managed 100% production (%) 100% 90% ı 90% 80% п 80% ı 70% 70% 59.5% 60% 60% ı 50% 50% ı 40% 40% ı 30% 30% 18.6% 20% 20% 10% 10% 1.2% 0% Unknown Known Awareness Commitment Progressing Delivering Unknown Delivering 1 Progressing and starting action action

Last Updated: 28 Apr 2023

^{*}Externally verified by Control Union. Unique verification code: ${\it CU2022WLMR}$

^{*}Wilmar reports IRF profiles on an annual basis. These profiles represent data basis FY2022.